## Invasive Infections Caused by Lancefield Groups C/G and A Streptococcus, Western Australia, Australia, 2000–2018

## **Appendix**

Appendix Table 1. ICD-10-a.m. codes and PathWest panel codes for identification of invasive group C/G Streptococcus disease\* ICD-10-a.m. Principal Diagnosis Code† Description A40.8, with codes B95.41 or B95.42, without codes B95.0, B95.1 – B95.3, Other streptococcal sepsis B95.48 - B95.8 or B96.1 - B96.8 as additional diagnoses A48.3, with codes B95.41 or B95.42, without codes B95.0, B95.1 - B95.3, Toxic shock syndrome B95.48 - B95.8 or B96.1 - B96.8 as additional diagnoses G00.2, with codes B95.41 or B95.42, without codes B95.0, B95.1 - B95.3, Streptococcal meningitis B95.48 - B95.8 or B96.1 - B96.8 as additional diagnoses J15.4, with codes B95.41 or B95.42, without codes B95.0, B95.1 - B95.3, Streptococcal pneumonia‡ B95.48 - B95.8 or B96.1 - B96.8 as additional diagnoses M00.2, with codes B95.41 or B95.42, without codes B95.0, B95.1 – B95.3, Other streptococcal arthritis and polyarthritis B95.48 – B95.8 or B96.1 – B96.8 as additional diagnoses M46.2, with codes B95.41 or B95.42, without codes B95.0, B95.1 - B95.3, Osteomyelitis of vertebra B95.48 - B95.8 or B96.1 - B96.8 as additional diagnoses M46.3, with codes B95.41 or B95.42, without codes B95.0, B95.1 – B95.3, Infection of intervertebral disc (pyogenic) B95.48 - B95.8 or B96.1 - B96.8 as additional diagnoses Other infective spondylopathies M46.5, with codes B95.41 or B95.42, without codes B95.0, B95.1 – B95.3, B95.48 - B95.8 or B96.1 - B96.8 as additional diagnoses M72.6, with codes B95.41 or B95.42, without codes B95.0, B95.1 - B95.3, Necrotising fasciitis B95.48 - B95.8 or B96.1 - B96.8 as additional diagnoses M86, with codes B95.41 or B95.42, without codes B95.0, B95.1 – B95.3, Osteomyelitis B95.48 - B95.8 or B96.1 - B96.8 as additional diagnoses P36.1, with codes B95.41 or B95.42, without codes B95.0, B95.1 – B95.3, Sepsis of newborn due to other unspecified streptococci B95.48 - B95.8 or B96.1 - B96.8 as additional diagnoses O85, with codes B95.41 or B95.42, without codes B95.0, B95.1 - B95.3, Puerperal sepsis B95.48 - B95.8 or B96.1 - B96.8 as additional diagnoses PathWest sample group PathWest Panel code(s) BC1, BC2, BS1 Blood BIO, SWT, TSI Tissue Cerebrospinal fluid CF2, FSL Unspecified fluid FLU (knee/hip aspirates, pleural fluid) Peritoneal fluid ĖSA Amniotic fluid **FSB** Peritoneal dialysis fluid FSC, SWS Synovial fluid **FSJ** Pleural fluid FSP. RTP Placenta **PLA** Intraocular fluid SWI Vitreous fluid SWV Tips and lines TPI

<sup>\*</sup>ICD-10-a.m., International Classification of Diseases, Tenth Revision, Australian Modification.

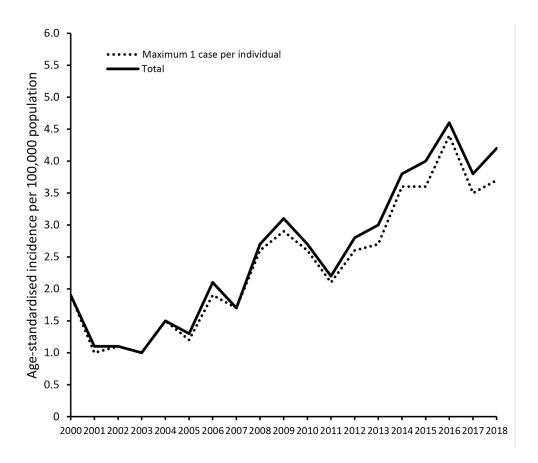
<sup>†</sup>Note addition of code B95.41 and B95.42 (this had to be the first additional diagnosis) indicates Group C or G Streptococcus. The other B95 and B96 ICD codes indicate other bacterial codes and records were not eligible if these codes were present as a subsequent additional diagnosis due to resulting ambiguity as to the bacterial cause of invasive disease.

<sup>‡</sup>Note ICD-10 code J15.4 does not include pneumonia caused by group B Streptococcus and Streptococcus pneumoniae.

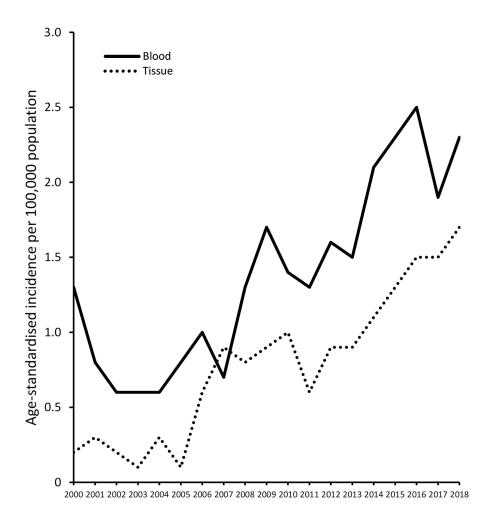
**Appendix Table 2.** Number of deaths and all-cause 30-d mortality for invasive group A and C/G *Streptococcus* disease, by age group\*

Age group in years	Group A (1)		Group C/G	
	No. deaths (total)	% of deaths	No. deaths (total)	% of deaths
All age groups	116 (of 2,237)	5%	85 (of 1,270)	7%
0–<1	<5 (of 60)	-	0 (of 5)	0%
<u>≥</u> 1–4	0 (of 91)	0%	0 (of <5)	0%
5–14	<5 (of 105)	-	0 (of 6)	0%
15–24	<5 (of 183)	-	<5 (of 52)	-
25–34	6 (of 292)	2%	<5 (of 80)	-
35–44	7 (of 380)	2%	<5 (of 133)	-
15–54	15 (of 342)	4%	7 (of 181)	4%
55–64	11 (of 259)	4%	7 (of 222)	3%
65–74	24 (of 218)	11%	16 (of 244)	7%
75–84	27 (of 200)	14%	19 (of 215)	9%
>85	22 (of 90)	24%	32 (of 126)	25%
Missing/unknown	0 (of 17)		0 (of <5)	

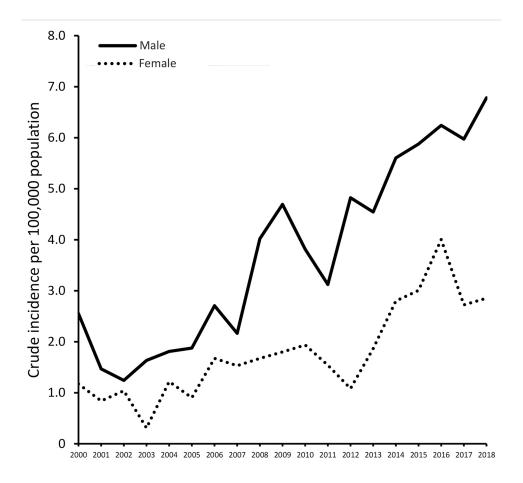
<sup>\*</sup>Cases with <5 are presented without accompanying percentage values to comply with confidentiality data requirements.



**Appendix Figure 1.** Age-standardized incidence of invasive group C/G *Streptococcus* disease, Western Australia, 2000–2018, with only 1 incident case allowed per person and allowing ≥1 case separated by at least 30 days.



**Appendix Figure 2.** Age-standardized incidence of invasive group C/G *Streptococcus* disease with blood or tissue culture isolates, Western Australia, Australia, 2000–2018



**Appendix Figure 3.** Crude incidence of invasive group C/G *Streptococcus* disease by sex, Western Australia, Australia, 2000–2018

## References

 Wright CM, Moorin R, Pearson G, Dyer JR, Carapetis JR, Manning L. Increasing incidence of invasive group A streptococcal disease in Western Australia, particularly among Indigenous people. Med J Aust. 2021;215:36–41. <u>PubMed https://doi.org/10.5694/mja2.51117</u>